Here is the most up-to-date version of the installation **VIDEO** 



1 TO 7 STEP STEEL STRINGER

**INSTALLATION GUIDE** 


STEEL STAIR STRINGER



Here is the most up-to-date version of the installation **GUIDE** 



#13901 - 13902 - 13903 - 13904 13905 - 13906 - 13907



# Got a question? - Contact us:

First contact our friendly customer service team for assistance. Email: info@pylex.com or phone: 1-800-264-1881 Monday to Friday: 8:30 am to 4:30 pm (EST)

Replacement o damaged or missing parts will be shipped promptly.

Rev.: 42-1205



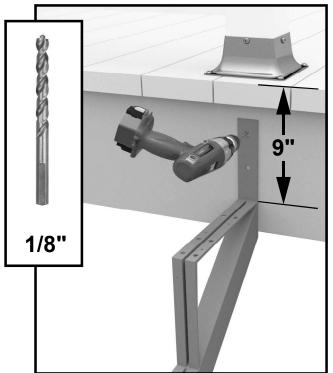
**DECK AND FENCE HARDWARE** WWW.PYLEX.COM / 1 800-264-1881

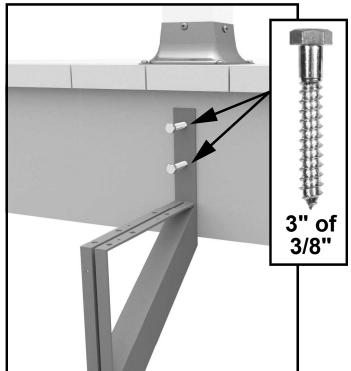
# Every step is covered with a PVC membrane DO NOT REMOVE - it protects the stringer against contact with the wood or steel. In order for the holes to be clearly visible in the guide, the membranes were removed.

STEEL STRINGERS					
NUMBER OF STEPS	PRODUCT NUMBER	HEIGHT			TOTAL
		MIN.	IDEAL	MAX.	LENGTH
1	13901	11-1⁄2"	15"	18-1⁄2"	10-1⁄4"
2	13902	19"	22-1/2"	26"	20-1/2"
3	13903	26-1/2"	30"	33-1/2"	30-¾"
4	13904	34"	37-1/2"	41"	41"
5	13905	41-1/2"	45"	48-1/2"	51-1⁄4"
6	13906	49"	<b>52-</b> ½"	56"	61-1⁄2"
7	13907	56-1/2"	60"	63-1⁄2"	71-³⁄₄"



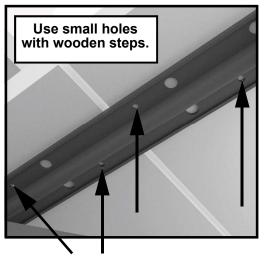
# PRE-DRILLING WITH A 1/8" DRILL BIT IS RECOMMENDED.









## STRINGER WITH STEPS MADE OF WOOD OR OTHER MATERIAL

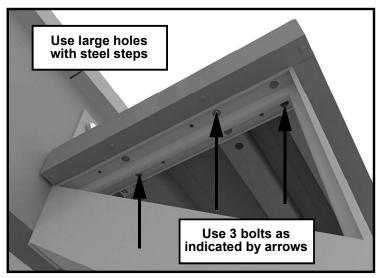








# **STRINGER WITH STEEL STEPS**







# RATE US! $\star\star\star\star\star$

### Satisfied with your Pylex product?

Please let us know by sharing pictures with us at info@pylex.com You can also write a review online about your purchase.

(By sending your image, you agree to give Pylex the right to it in its marketing activities).

Thank you!

### YOU LIKED OUR PRODUCT?

Visit our website: www.pylex.com to see all our products or scan this QR code to have access to our catalog!



**Pylex Guarantee Certificate** 



© 2018. All right reserved. Pylex inc.

Follow us on:









